

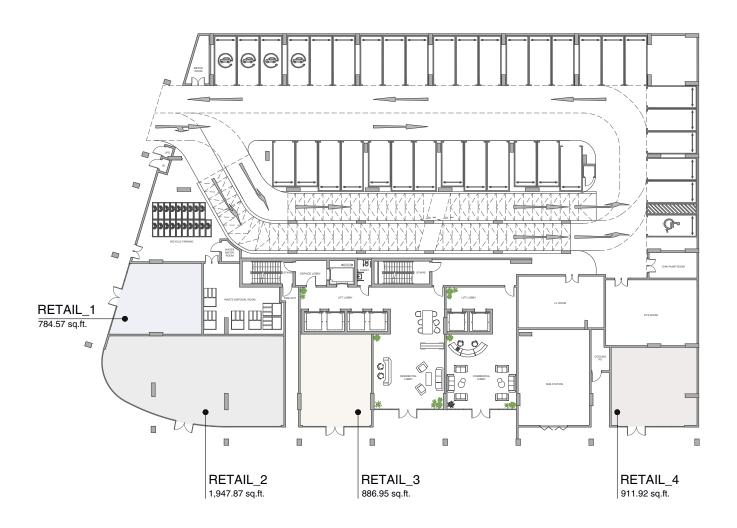


# Floor Plans

#### **GOUND FLOOR PLAN**

FLOOR: G



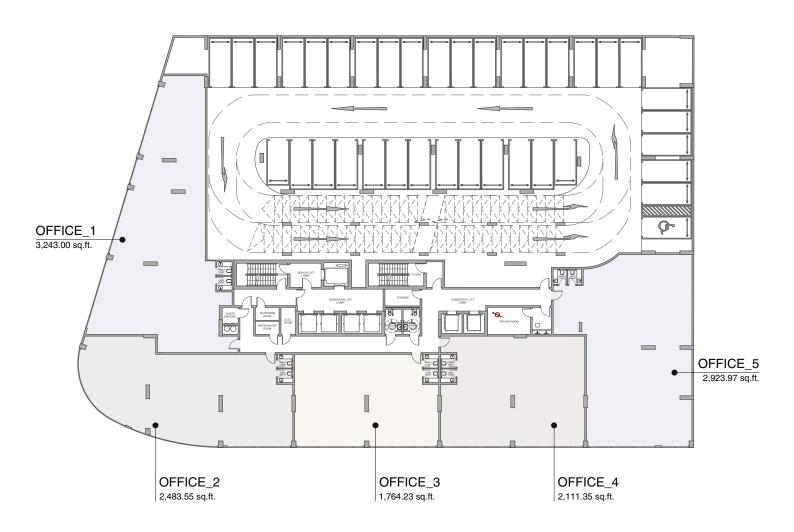




#### **PODIUM FLOOR PLAN**

FLOOR: 1P - 2P

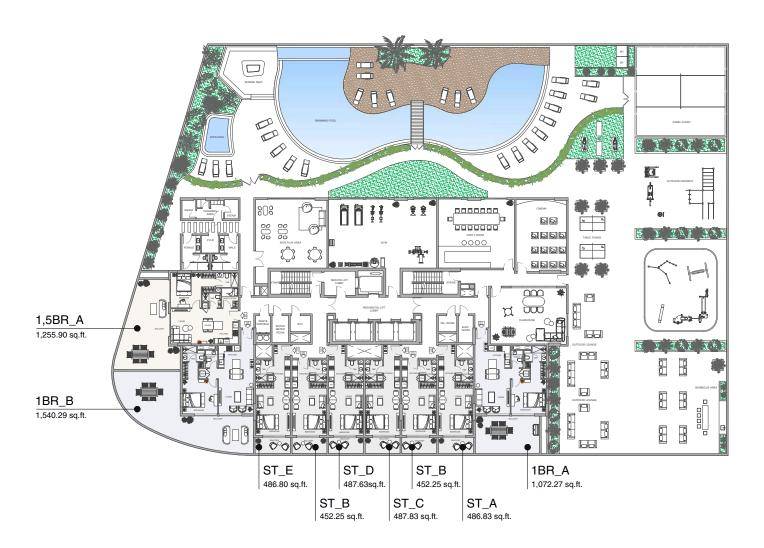






FLOOR: 1



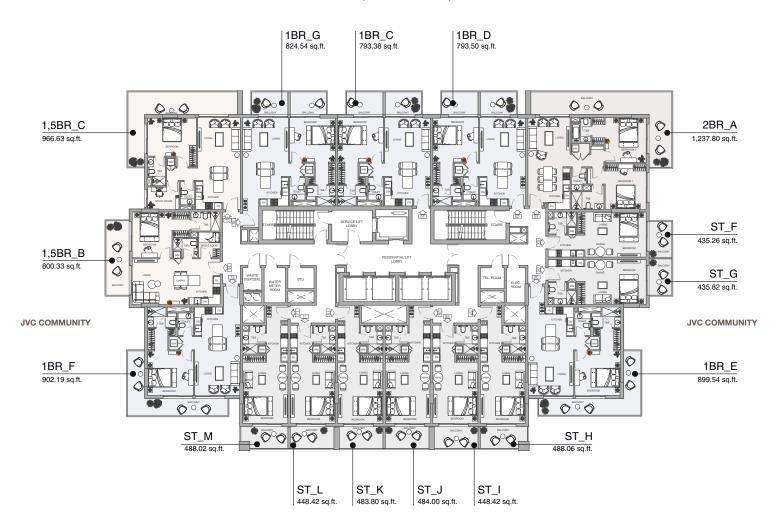




FLOOR: 2 - 14, 17 - 22



#### DUBAI MARINA, JUMEIRAH ISLANDS, POOL

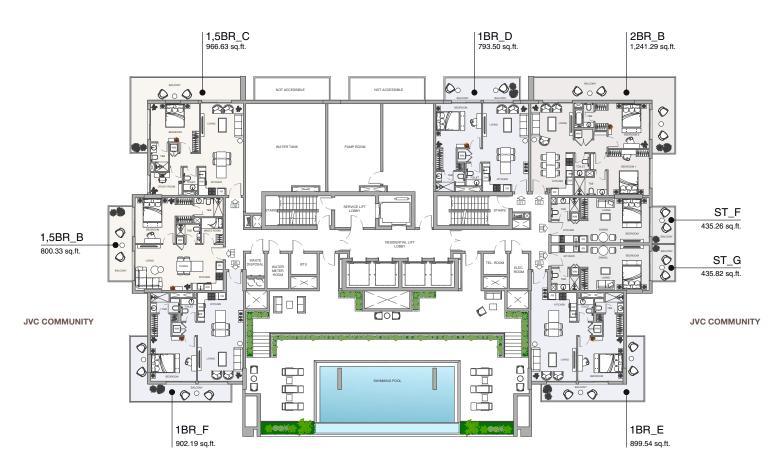




FLOOR: 15



#### DUBAI MARINA, JUMEIRAH ISLANDS, POOL

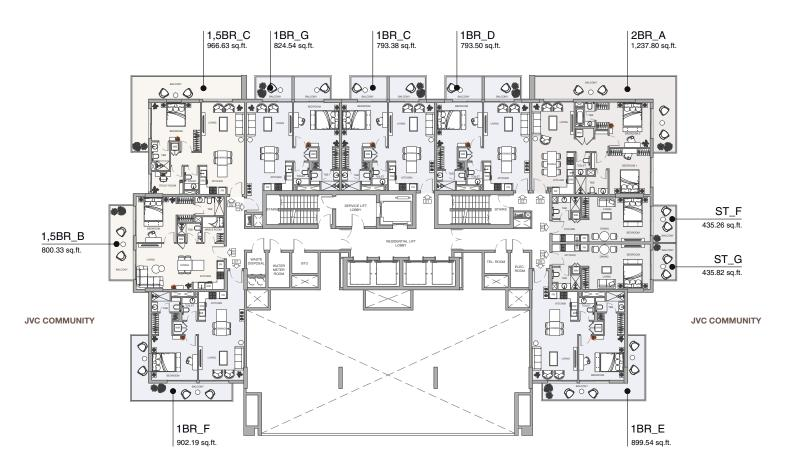




FLOOR: 16




#### DUBAI MARINA, JUMEIRAH ISLANDS, POOL





FLOOR: 23









Studio

FLOOR: 1







# STUDIO TYPE A

SUITE AREA	399.61	sq. ft
BALCONY AREA	87.22	sq. ft
TOTAL SELLABLE AREA	486.83	sq. ft

FLOOR: 1







# STUDIO TYPE B

SUITE AREA	363.17	sq. ft
BALCONY AREA	89.08	sq. ft
TOTAL SELLABLE AREA	452.25	sq. ft

FLOOR: 1







# STUDIO TYPE C

SUITE AREA	398.75	sq. ft
BALCONY AREA	89.08	sq. ft
TOTAL SELLABLE AREA	487.83	sq. ft

FLOOR: 1







# STUDIO TYPE D

SUITE AREA	398.55	sq. ft
BALCONY AREA	89.08	sq. ft
TOTAL SELLABLE AREA	487.63	sq. ft

FLOOR: 1







# STUDIO TYPE E

SUITE AREA	399.58	sq. ft
BALCONY AREA	87.22	sq. ft
TOTAL SELLABLE AREA	486.80	sq. ft







#### STUDIO TYPE F

SUITE AREA	364.90	sq. ft
BALCONY AREA	70.36	sq. ft
TOTAL SELLABLE AREA	435.26	sq. ft

FLOOR: 2 - 22







#### STUDIO TYPE G

SUITE AREA	365.46	sq. ft
BALCONY AREA	70.36	sq. ft
TOTAL SELLABLE AREA	435.82	sq. ft

FLOOR: 2 - 14, 17 - 22







# STUDIO TYPE H

SUITE AREA	399.61	sq. ft
BALCONY AREA	88.45	sq. ft
TOTAL SELLABLE AREA	488.06	sq. ft

FLOOR: 2 - 14, 17 - 22







# STUDIO TYPE I

SUITE AREA	363.17	sq. ft
BALCONY AREA	85.25	sq. ft
TOTAL SELLABLE AREA	448.42	sa. ft

FLOOR: 2 - 14, 17 - 22







# STUDIO TYPE J

SUITE AREA	398.75	sq. ft
BALCONY AREA	85.25	sq. ft
TOTAL SELLABLE AREA	484.00	sq. ft

FLOOR: 2 - 14, 17 - 22







# STUDIO TYPE K

SUITE AREA	398.55	sq. ft
BALCONY AREA	85.25	sq. ft
TOTAL SELLABLE AREA	483.80	sq. ft

FLOOR: 2 - 14, 17 - 22







#### STUDIO TYPE L

SUITE AREA	363.17	sq. ft
BALCONY AREA	85.25	sq. ft
TOTAL SELLABLE AREA	448.42	sa. ft

FLOOR: 2 - 14, 17 - 22







#### STUDIO TYPE M

SUITE AREA	399.57	sq. ft
BALCONY AREA	88.45	sq. ft
TOTAL SELLABLE AREA	488.02	sq. ft

FLOOR: 23







# STUDIO TYPE N

SUITE AREA	399.61	sq. ft
BALCONY AREA	86.21	sq. ft
TOTAL SELLABLE AREA	485.82	sq. ft

FLOOR: 23







# STUDIO TYPE O

SUITE AREA	363.17	sq. ft
BALCONY AREA	83.10	sq. ft
TOTAL SELLABLE AREA	446.27	sq. ft

FLOOR: 23







# STUDIO TYPE P

SUITE AREA	398.75	sq. ft
BALCONY AREA	83.10	sq. ft
TOTAL SELLABLE AREA	481.85	sq. ft

FLOOR: 23







# STUDIO TYPE Q

SUITE AREA	398.55	sq. ft
BALCONY AREA	83.10	sq. ft
TOTAL SELLABLE AREA	481.65	sq. ft

FLOOR: 23







# STUDIO TYPE O

SUITE AREA	363.17	sq. ft
BALCONY AREA	83.10	sq. ft
TOTAL SELLABLE AREA	446.27	sq. ft

FLOOR: 2 - 14, 17 - 23







#### STUDIO TYPE R

SUITE AREA	399.57	sq. ft
BALCONY AREA	86.21	sq. ft
TOTAL SELLABLE AREA	485.78	sq. ft



# One Bedroom

#### **ONE BEDROOM**

FLOOR: 1







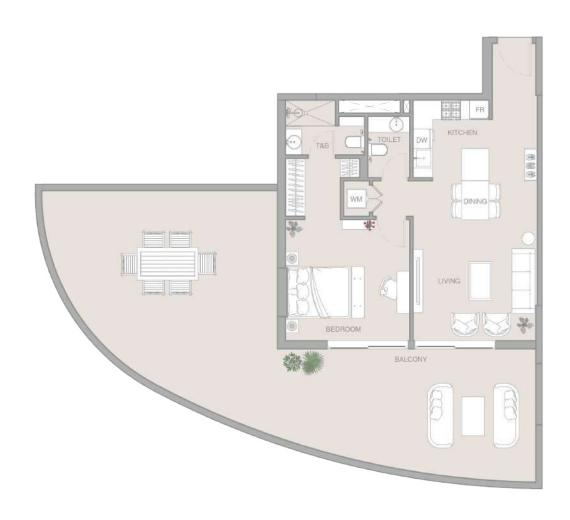
# 1 BR TYPE A

SUITE AREA	685.51	sq. ft
BALCONY AREA	386.76	sq. ft
TOTAL SELLABLE AREA	1,072.27	sq. ft

#### **ONE BEDROOM**

FLOOR: 1







# 1 BR TYPE B

SUITE AREA	681.46	sq. ft
BALCONY AREA	858.83	sq. ft
TOTAL SELLABLE AREA	1,540.29	sq. ft

#### **ONE BEDROOM**

FLOOR: 2 - 14, 16 - 22







#### 1 BR TYPE C

SUITE AREA	650.44	sq. ft
BALCONY AREA	142.94	sq. ft
TOTAL SELLABLE AREA	793.38	sq. ft

FLOOR: 2 - 22







#### 1 BR TYPE D

SUITE AREA	650.56	sq. ft
BALCONY AREA	142.94	sq. ft
TOTAL SELLABLE AREA	793.50	sq. ft

FLOOR: 2 - 23







#### 1 BR TYPE E

SUITE AREA	685.51	sq. ft
BALCONY AREA	214.03	sq. ft
TOTAL SELLABLE AREA	899.54	sq. ft

FLOOR: 2 - 23





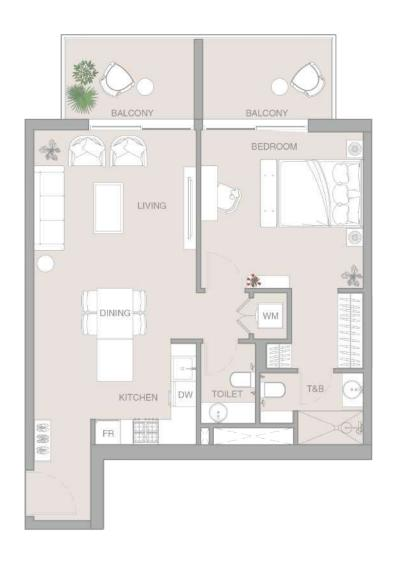


#### 1 BR TYPE F

SUITE AREA	689.85	sq. ft
BALCONY AREA	212.34	sq. ft
TOTAL SELLABLE AREA	902.19	sq. ft

FLOOR: 2 - 14, 16 - 22







#### 1 BR TYPE G

SUITE AREA	681.60	sq. ft
BALCONY AREA	142.94	sq. ft
TOTAL SELLABLE AREA	824.54	sa. ft



## One Bedroom Pro

#### **ONE BEDROOM PRO**

FLOOR: 1







## 1,5 BR TYPE A

SUITE AREA	657.69	sq. ft
BALCONY AREA	598.21	sq. ft
TOTAL SELLABLE AREA	1,255.90	sq. ft

#### **ONE BEDROOM PRO**

FLOOR: 2 - 22







### 1,5 BR TYPE B

SUITE AREA	658.50	sq. ft
BALCONY AREA	141.83	sq. ft
TOTAL SELLABLE AREA	800.33	sq. ft

#### **ONE BEDROOM PRO**

FLOOR: 2 - 22







## 1,5 BR TYPE C

SUITE AREA	677.86	sq. ft
BALCONY AREA	288.77	sq. ft
TOTAL SELLABLE AREA	966.63	sq. ft



# Two Bedroom

#### **TWO BEDROOM**

FLOOR: 2 - 14, 17 - 22







#### 2 BR TYPE A

SUITE AREA	863.92	sq. ft
BALCONY AREA	373.88	sq. ft
TOTAL SELLABLE AREA	1,237.80	sq. ft

#### **TWO BEDROOM**

FLOOR: 15







#### 2 BR TYPE B

SUITE AREA	863.92	sq. ft
BALCONY AREA	377.37	sq. ft
TOTAL SELLABLE AREA	1,241.29	sq. ft



# Two Bedroom Pro

#### **TWO BEDROOM PRO**

FLOOR: 23







## 2,5 BR TYPE A

SUITE AREA 1,022.42 sq. ft
BALCONY AREA 342.48 sq. ft
TOTAL SELLABLE AREA 1,364.90 sq. ft



# Three Bedroom Pro

#### **THREE BEDROOM PRO**

FLOOR: 23







## 3,5 BR TYPE A

SUITE AREA	1,233.16	sq. ft
BALCONY AREA	292.75	sq. ft
TOTAL SELLABLE AREA	1,525.91	sq. ft

#### **THREE BEDROOM PRO**

FLOOR: 23







## 3,5 BR TYPE B

SUITE AREA	1,326.35	sq. ft
BALCONY AREA	436.26	sq. ft
TOTAL SELLABLE AREA	1,762.61	sq. ft

#### THREE BEDROOM PRO

FLOOR: 23







## 3,5 BR TYPE C

SUITE AREA 1,322.99 sq. ft
BALCONY AREA 302.52 sq. ft
TOTAL SELLABLE AREA 1,625.51 sq. ft

